Mathematics for Grade 1

MELC: Arrange sets using common objects based on color and shape

Lesson 1: Colors and Shapes



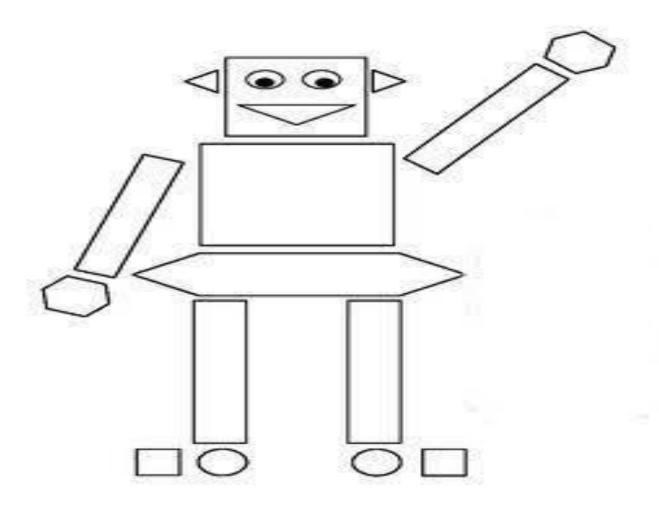
What I need to know

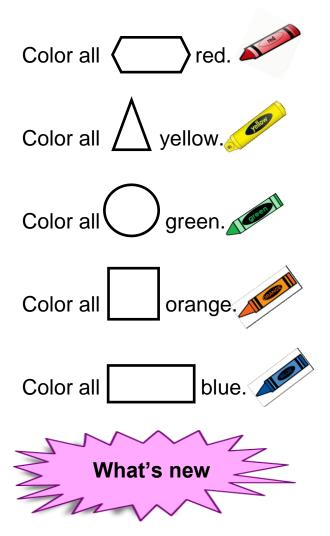
Today, you will learn to group sets based on color and shape

What I need to do

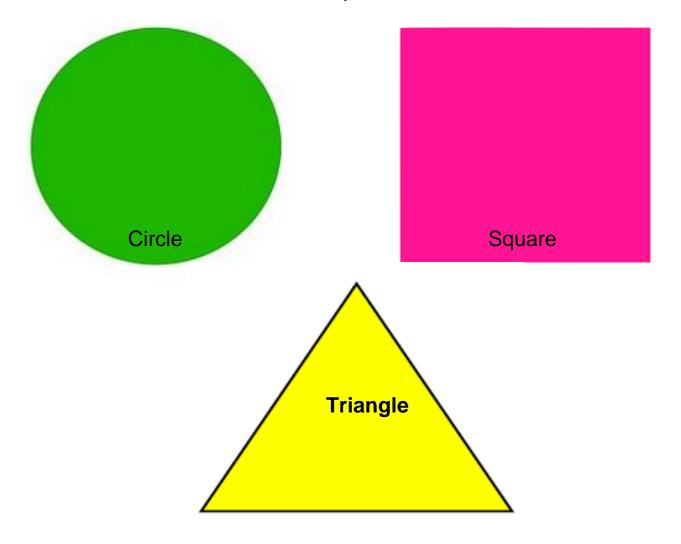
Things around us come in different colors and shapes. They make our life more beautiful and interesting.

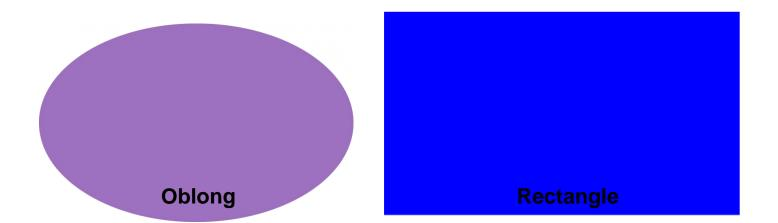
What I know:






Look at these different shapes and colors.







What's more

A. With the help of your guardian. Cross out (x) the fruit which does not have the same color.










- B. With the help of your guardian. Encircle the letter of the correct answer. Number 1 is done for you.
 - 1. Which has this shape?



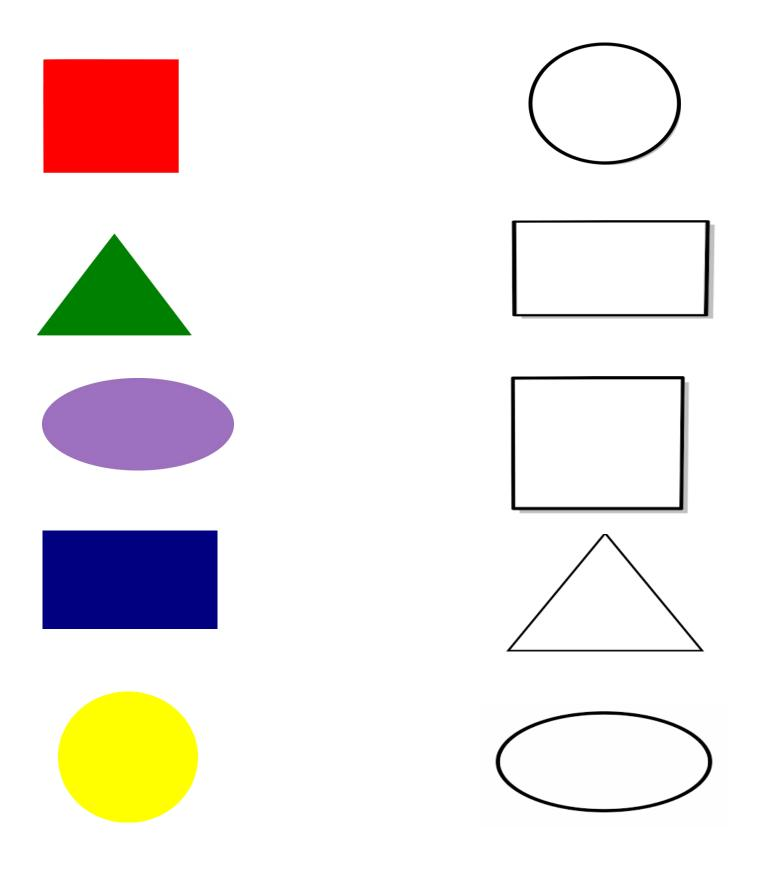






Match and Color


C. Connect the shapes that are alike and color them with the same color.




What I have learned

We have learned that objects have different shapes.

What I can do







With the help of your guardian, Cross out (x) the object which the sentence is about.

1. It is a yellow square.



2. It is a red triangle.



3. It is an oblong. It is purple.



4. It is round. It's color is orange.



5. It is the shape of the pyramid

